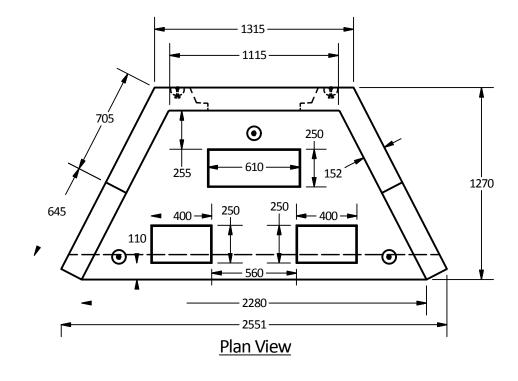
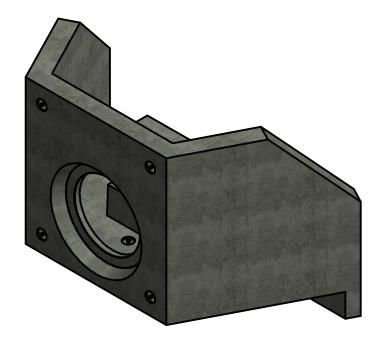
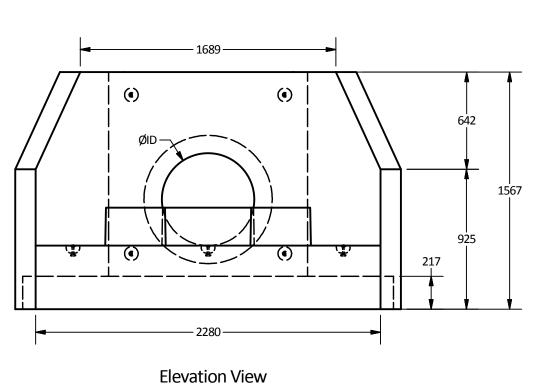
| PARTLIST | | | | |
|----------|-----|-------------|-----------|--|
| ITEM | QTY | PART NUMBER | WEIGHT | |
| 1 | 1 | Headwall | 3,000 kg. | |

- 1.11-13 Headwall is built as shown.
- 2. Unit supplied with energy dissipator blocks as shown.
- 3. Unit supplied with rough core for inlet/outlet as shown.
- 4. Suggested core size to be maximum of 915mm diameter.
- 5.Structure supplied with embedded threaded inserts for grills and handrails.
- 6.Bolt-on inlet/outlet grills and handrails are available upon request.
- 7. Unit supplied with lifting inserts as required. 8. Minimum rebar yield strength: 414 MPa.
- 9. Minimum concrete strength: 30 MPa.
- 10.All dimensions are in millimeters.







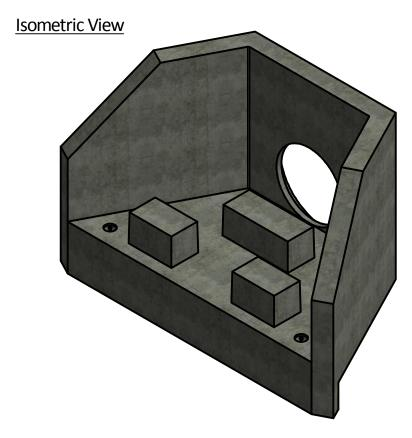
This drawing is the property of the

Langley Concrete Group of Companies.

All information contained herein is confidential and may not

be used in whole or in part without

written permission from the owner



152 --1350 253 -165 ---

Langley Concrete Group is a certified Q-Cast Plant, an American Concrete Pipe Association Third Party Certification for the manufacture of Pipe, Manhole, Box Culvert & Precast Items.



Quality Assurance of products manufactured by The Langley Concrete Group has been verified by the following third party certification programs

Side View





All Dimensions are in Unless otherwise Stated

Projection Method: THIRD ANGLE



LANGLEY (604) 533-1656 VICTORIA (250) 478-9581 CHILLIWACK 1-800 667-9600

DESCRIPTION:

11-13 Headwall Structure with Energy Dissipator Block

| DRAWN BY: | | JOB NO. |
|-----------|--------|--------------|
| SR | | |
| CHK BY: | | DWG NO: |
| KS | | HW-11-13-ED |
| DATE: | | |
| July.23, | , 2018 | |
| SCALE: | | |
| 1:25 | | |
| SIZE | REV. | CUEET 4 OF 4 |
| 11 x 17 | | SHEET 1 OF 1 |
| | | |