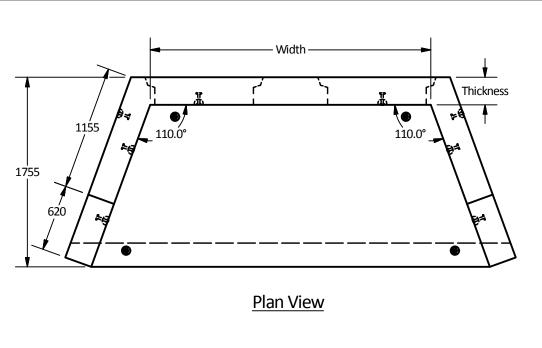
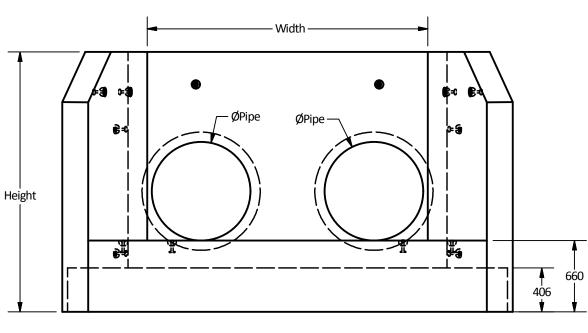
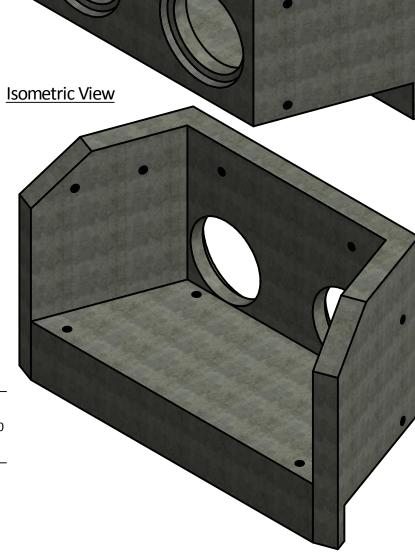
'HEADWALL MAX' SERIES				
Span x Height (m)	Width (m)	Max. Height (m)	Thickness (m)	Weight (kg)
2.1-3.7	2.1	3.7	0.254	15,465
2.6-3.7	2.6	3.7	0.254	17,185
3.1-3.7	3.1	3.7	0.254	18,910
3.6-3.7	3.6	3.7	0.254	20,635
4.1-3.7	4.1	3.7	0.254	22,365
4.6-3.7	4.6	3.7	0.254	24,085
5.1-3.7	5.1	3.7	0.254	25,815

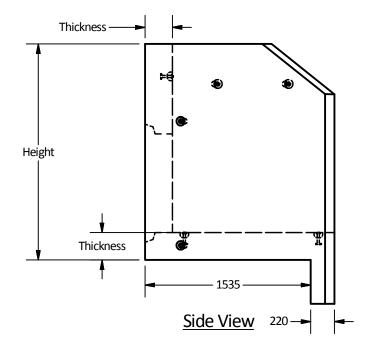
- 'Headwall Max' adjustable large headwall to be built as shown.
 Backwall height can be manufactured to varying heights as required to suit jobsite conditions. (Maximum 3.7m)
- 3. Unit will be supplied with openings to accept various size of inlet/outlet pipe, box culvert & other required openings, contact LCG sales department for more
- 4. Structure supplied with embedded threaded inserts for grills and handrails.
- 5. Bolt-on inlet/outlet grills and handrails are available upon request.
- 6. Unit supplied with lifting inserts as required.7. Approximate mass: As shown on the table.
- 8. Minimum rebar yield strength: 414 MPa.
- 9. Minimum concrete strength: 35 MPa.
- 10. All dimensions are in millimeters.





Elevation View





Langley Concrete Group is a certified Q-Cast Plant, an American Concrete Pipe Association Third Party Certification for the manufacture of Pipe, Manhole, Box Culvert & Precast Items.



Quality Assurance of products manufactured by The Langley Concrete Group has been verified by the following third party certification programs



All Dimensions are in Millimeters. Unless otherwise Stated

Projection Method: THIRD ANGLE





LANGLEY (604) 533-1656 VICTORIA (250) 478-9581 CHILLIWACK 1-800 667-9600

This drawing is the property of the Langley Concrete Group of Companies. All information contained herein is confidential and may not be used in whole or in part without written permission from the owner

DESCRIPTION:

Headwall Max Series with Twin Opening

DRAWN BY:		JOB NO.		
SR				
CHK BY:		DWG NO:		
KS		HW-Max-Twin		
DATE:				
Aug.09,	2018			
SCALE:				
1:35				
SIZE	REV.	a		
11 x 17		SHEET 1 OF 1		