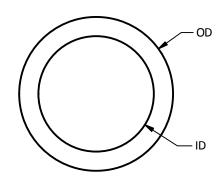
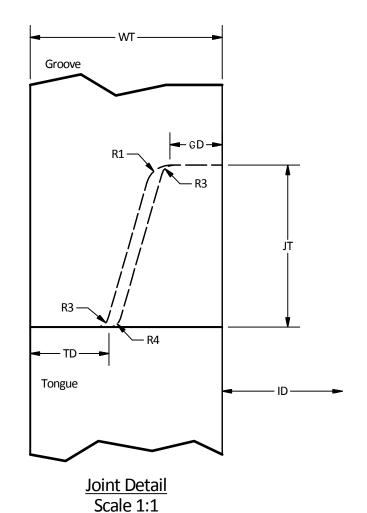
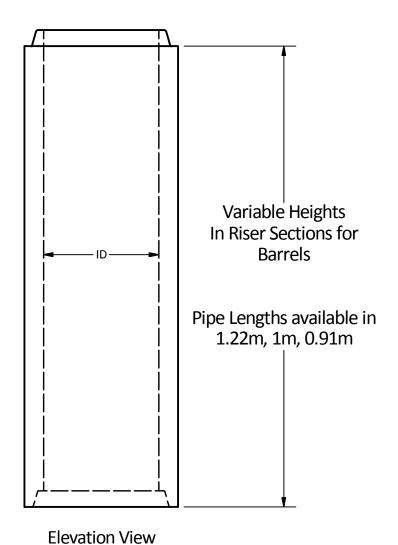
Tongue & Groove Pipe Dimensions						
Nominal Pipe Diameter	Actual Pipe Diameter	"WT" Wall Thickness [mm]	"JT" Joint Length [mm]	"GD" Groove Dim. [mm]	"TD" Tongue Dim. [mm]	Weight [kg/m]
200	203	38	35	13	11	70
250	254	44	40	17	13	102
300	304	50	43	20	17	137
450	457	64	54	24	21	250
600	609	76	57	32	25	395
750	762	76	51	33	25	482



Plan View





Isometric View

Notes:

- 1. Tongue & Groove pipe is manufactured to the ASTM C 14, C76 & CSA A257.1&2 specifications.
- 2. Tongue and Groove products are used for culverts and for vertical barrel applications.
- 3. Ø200, Ø250 & Ø300 mm not available in reinforced.
- 4. All dimensions are in millimeters.

Langley Concrete Group is a certified Q-Cast Plant, an American Concrete Pipe Association Third Party Certificationfor the manufacture of Pipe, Manhole, Box Culvert & Precast Items.



Quality Assurance of products manufactured by The Langley Concrete Group has been verified by the following third party certification programs



All Dimensions are in Millimeters. Unless otherwise Stated

Projection Method: THIRD ANGLE





LANGLEY (604) 533-1656 VICTORIA (250) 478-9581 CHILLIWACK 1-800 667-9600 This drawing is the property of the Langley Concrete Group of Companies. All information contained herein is confidential and may not be used in whole or in part without written permission from the owner

Tongue & Groove Joint Detail

DESCRIPTION: