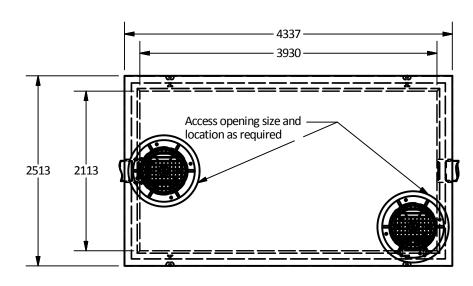
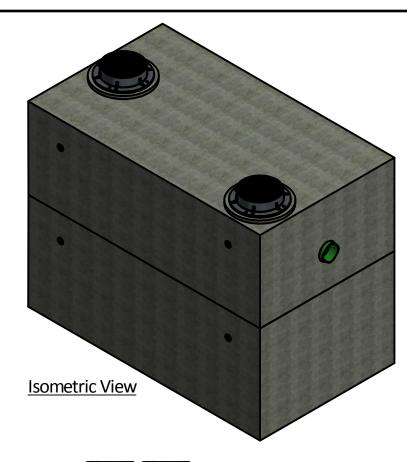
PART LIST				
ITEM	QTY	PART NUMBER	WEIGHT	
1	1	4212.5 Vault - Top Section	13,810 kg.	
2	1	4212.5 Vault - Bottom Section	15,770 kg.	

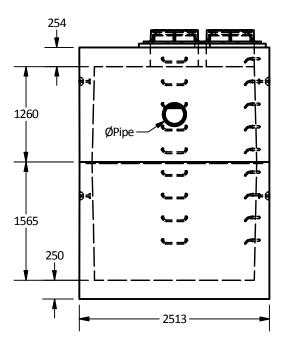
## Notes:

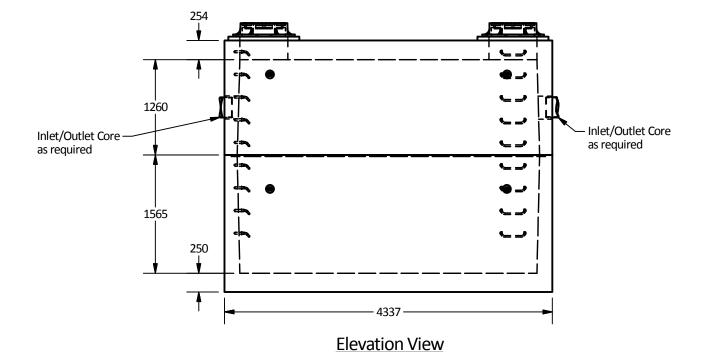
- 1. 4212.5 Reinforced concrete vault is built as shown.
- 2. Unit designed to withstand AASHTO HS20 / BCL-625 live loading.
- 3. Concrete vault designed for the following earth covers:
- Minimum: 0 m.
- Maximum: 2.5 m.
- 4. Unit supplied with rough cores for Inlet/Outlet as required.
- 5. Unit supplied with opening for access as required.
- 6. Unit supplied with ladder rungs as required.7. Unit supplied with lifting insert as required.
- 8. Minimum rebar yield strength: 414 MPa.
- 9. Minimum concrete strength: 35 MPa.
- 10. Vault interior can be supplied with white paint for improved visibility/cleanliness and damproofed exterior using CS-55 or approved equivalent.
- 11. All dimensions are in millimeters.



Plan View







1514 1815 2513 -

**West View** 

**East View** 

Quality Assurance of products manufactured by The Langley Concrete Group has been verified



All Dimensions are in Millimeters. by the following third party certification programs Unless otherwise Stated

> Projection Method: THÍRD ANGLE

GROUP www.langleyconcretegroup.com

LANGLEY (604) 533-1656 VICTORIA (250) 478-9581 CHILLIWACK 1-800 667-9600

This drawing is the property of the Langley Concrete Group of Companies. All information contained herein is confidential and may not be used in whole or in part without written permission from the owner

DESCRIPTION:

**VAULT 4212.5** 

DRAWN BY:		JOB NO.
SR		
CHK BY:		DWG NO:
KS		4212.5-V
DATE:		
Aug.15	, 2018	
SCALE:		
1:50		
SIZE	REV.	
11 x 17		SHEET 1 OF 1

manufacture of Pipe, Manhole, Box Culvert & Precast Items. ACPA CERTIFIED PLANT

Langley Concrete Group is a certified

Q-Cast Plant, an American Concrete Pipe

Association Third Party Certification for the

