PART LIST				
ITEM	QTY	PART NUMBER	WEIGHT	
1	1	Type I Vault	3,520 kg.	
2	1	Type I Lid	990 kg.	

- 1. Type IA Reinforced concrete vault is built as shown.
- 2. Unit designed to withstand AASHTO HS20 / BCL-625 live loading.
- 4. Concrete vault designed for the following earth covers:
- Minimum: 0 m.
- Maximum: 2.5 m.

5. Unit supplied with Ø470mm knockout cores for inlet/outlet as shown.

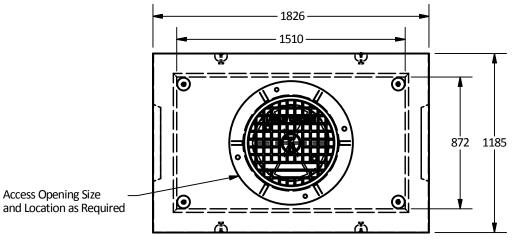
6. Unit supplied with lifting inserts as required.

7. Lid supplied with opening for access as required.

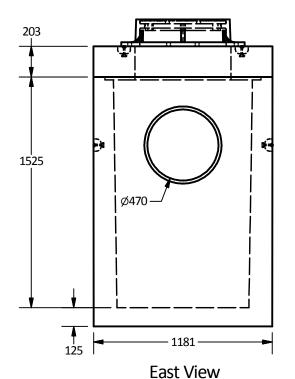
8. Unit risers available in heights:

305, 450 etc to 1500mm maximum.

- 9. Design can be modified for specific sites, please contact LCG sales office.
- 10. Minimum rebar yield strength: 414 MPa.
- 11. Minimum concrete strength: 35 MPa.
- 12. Vault interior can be supplied with white paint for improved visibility/cleanliness and damproofed exterior using CS-55 or approved equivalent.
- 13. All dimensions are in millimeters.

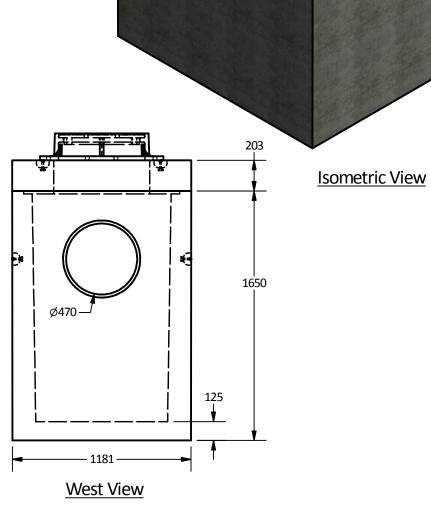


Plan View



• 510 510 1525 Inlet: Ø470mm **Knockout Core** Outlet: Ø470mm Knockout Core 125 1820

Elevation View



Langley Concrete Group is a certified Q-Cast Plant, an American Concrete Pipe Association Third Party Certification for the manufacture of Pipe, Manhole, Box Culvert & Precast Items.



Quality Assurance of products manufactured by The Langley Concrete Group has been verified by the following third party certification programs



All Dimensions are in Unless otherwise Stated

Access Opening Size

Projection Method: THÍRD ANGLE



LANGLEY (604) 533-1656 VICTORIA (250) 478-9581 CHILLIWACK 1-800 667-9600

This drawing is the property of the Langley Concrete Group of Companies. All information contained herein is confidential and may not be used in whole or in part without written permission from the owner

Vault Type IA

DESCRIPTION:

DRAWN BY:		JOB NO.
SR		
CHK BY:		DWG NO:
KS		V-TYPE IA
DATE:		
Aug.14	, 2018	
SCALE:		
1:25		
SIZE	REV.	
11 x 17		SHEET 1 OF 1